



# Brand New First Class Building Available Immediately

- Henderson Business Centre located in Northeast Winnipeg in East Kildonan
- High Traffic Counts: (+/-) 35,900 passing per 24 hour period (City of Winnipeg 2015 Traffic Flow Map)
- In close proximity to Downtown Winnipeg and Chief Peguis Trail
- Building features floor to ceiling windows allowing for maximum natural light exposure to all tenants
- Main entrance features glass atrium with three storey glazing and elevator access
- Tenant improvement allowance available for qualified tenants

Total		(+/-) 15,101 sq ft
Third	(+/-) 5,750 sq ft	(+/-) 5,750 sq ft
Second	(+/-) 1,802 sq ft	(+/-) 3,719 sq ft
Main	(+/-) 1,113 sq ft	(+/-) 5,632 sq ft
Floor	Minimum	Maximum

\*Measurements in "rentable" square footage

#### Lease Rate:

\$25.00 net psf for main floor \$20.00 net psf for second & third floor

Additional Rent: \$8.22 psf (2015 est. plus mgmt fee of 5% of gross rent)

 $Independently\ Owned\ and\ Operated\ /A\ Member\ of\ the\ Cushman\ \&\ Wakefield\ Alliance$ 

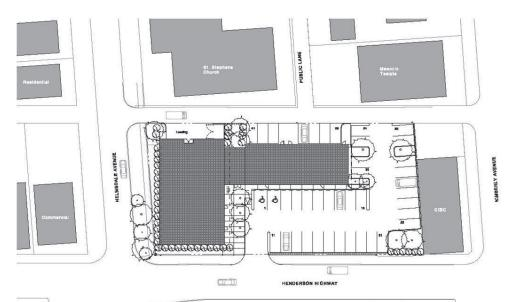
Cushman & Wakefield Copyright 2016. No warranty or representation, express or implied, is made to the accuracy or completeness of the information contained herein, and same is submitted subject to errors, omissions, change of price, rental or other conditions, withdrawal without notice, and to any special listing conditions imposed by the property owner(s). As applicable, we make no representation as to the condition of the property (or properties) in question.

Stephen Sherlock Associate Vice President T 204 928 5011 C 204 799 5526 stephen.sherlock@cwwinnipeg.com

## **Cushman & Wakefield Winnipeg**

200 - 260 St. Mary Avenue Winnipeg, Manitoba R3C 0M6 T 204 928 5000 F 204 957 7976







Independently Owned and Operated / A Member of the Cushman & Wakefield Alliance

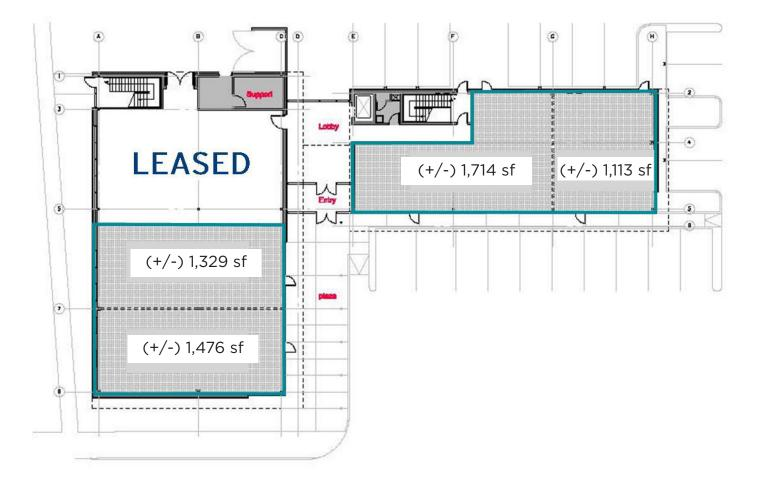
Cushman & Wakefield Copyright 2016. No warranty or representation, express or implied, is made to the accuracy or completeness of the information contained herein, and same is submitted subject to errors, omissions, change of price, rental or other conditions, withdrawal without notice, and to any special listing conditions imposed by the property owner(s). As applicable, we make no representation as to the condition of the property (or properties) in question.

Stephen Sherlock Associate Vice President T 204 928 5011 C 204 799 5526 stephen.sherlock@cwwinnipeg.com

#### **Cushman & Wakefield Winnipeg**

200 - 260 St. Mary Avenue Winnipeg, Manitoba R3C 0M6 T 204 928 5000 F 204 957 7976





Level 01 Floor Plan Scale 1:500 01 5 10 20 ft.

> Stephen Sherlock Associate Vice President

T 204 928 5011 C 204 799 5526 stephen.sherlock@cwwinnipeg.com

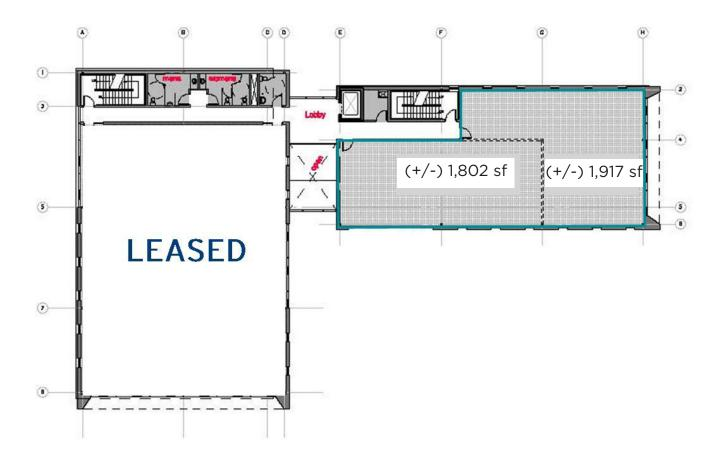
#### **Cushman & Wakefield Winnipeg**

200 - 260 St. Mary Avenue Winnipeg, Manitoba R3C 0M6 T 204 928 5000 F 204 957 7976

Independently Owned and Operated / A Member of the Cushman & Wakefield Alliance

Cushman & Wakefield Copyright 2016. No warranty or representation, express or implied, is made to the accuracy or completeness of the information contained herein, and same is submitted subject to errors, omissions, change of price, rental or other conditions, withdrawal without notice, and to any special listing conditions imposed by the property owner(s). As applicable, we make no representation as to the condition of the property (or properties) in question.





Level 02 Typical Plan Scale 1:800 01 5 10 201.

> Stephen Sherlock Associate Vice President T 204 928 5011 C 204 799 5526 stephen.sherlock@cwwinnipeg.com

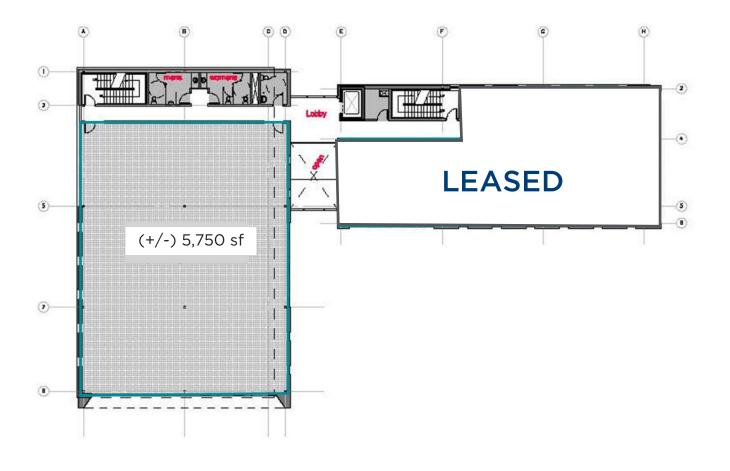
#### **Cushman & Wakefield Winnipeg**

200 - 260 St. Mary Avenue Winnipeg, Manitoba R3C 0M6 T 204 928 5000 F 204 957 7976

Independently Owned and Operated / A Member of the Cushman & Wakefield Alliance

Cushman & Wakefield Copyright 2016. No warranty or representation, express or implied, is made to the accuracy or completeness of the information contained herein, and same is submitted subject to errors, omissions, change of price, rental or other conditions, withdrawal without notice, and to any special listing conditions imposed by the property owner(s). As applicable, we make no representation as to the condition of the property (or properties) in question.





Level 03 Typical Plan 9cmin 1:800 01 5 10 20 ft.

> Stephen Sherlock Associate Vice President T 204 928 5011 C 204 799 5526 stephen.sherlock@cwwinnipeg.com


#### **Cushman & Wakefield Winnipeg**

200 - 260 St. Mary Avenue Winnipeg, Manitoba R3C 0M6 T 204 928 5000 F 204 957 7976

Independently Owned and Operated / A Member of the Cushman & Wakefield Alliance

Cushman & Wakefield Copyright 2016. No warranty or representation, express or implied, is made to the accuracy or completeness of the information contained herein, and same is submitted subject to errors, omissions, change of price, rental or other conditions, withdrawal without notice, and to any special listing conditions imposed by the property owner(s). As applicable, we make no representation as to the condition of the property (or properties) in question.





Independently Owned and Operated / A Member of the Cushman & Wakefield Alliance Cushman & Wakefield Copyright 2016. No warranty or representation, express or implied, is made to the accuracy or completeness of the information contained herein, and same is submitted subject to errors, omissions, change of price, rental or other conditions, withdrawal without notice, and to any special listing conditions imposed by the property owner(s). As applicable, we make no representation as to the condition of the property (or properties) in question.















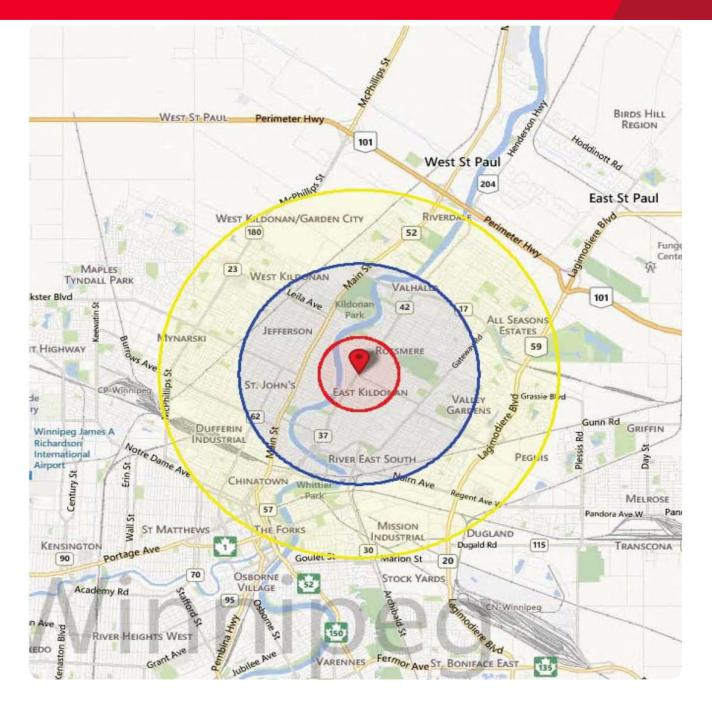
Cushman & Wakefield Copyright 2016. No warranty or representation, express or implied, is made to the accuracy or completeness of the information contained herein, and same is submitted subject to errors, omissions, change of price, rental or other conditions, withdrawal without notice, and to any special listing conditions imposed by the property owner(s). As applicable, we make no representation as to the condition of the property (or properties) in question.





FOR LEASE **755 Henderson Highway** 

Winnipeg, MB



**Stephen Sherlock Associate Vice President** 

T 204 928 5011 C 204 799 5526 stephen.sherlock@cwwinnipeg.com

### **Cushman & Wakefield Winnipeg**

200 - 260 St. Mary Avenue Winnipeg, Manitoba R3C 0M6 T 204 928 5000 F 204 957 7976

Independently Owned and Operated / A Member of the Cushman & Wakefield Alliance

Cushman & Wakefield Copyright 2016. No warranty or representation, express or implied, is made to the accuracy or completeness of the information contained herein, and same is submitted subject to errors, omissions, change of price, rental or other conditions, withdrawal without notice, and to any special listing conditions imposed by the property owner(s). As applicable, we make no representation as to the condition of the property (or properties) in question.



FOR LEASE

# 755 Henderson Highway

Winnipeg, MB

2012 Demographic Snapshot	755 Henderson Hwy, Winnipeg, MB R2K 2K5, Canada 0 - 1 km		755 Henderson Hwy, Winnipeg, MB R2K 2K5, Canada 0 - 3 km		755 Henderson Hwy, Winnipeg, MB R2K 2K5, Canada 0 - 5 km	
		%		%		%
Total Population						
2007 estimated	8,998		85,300		184,127	
2012 estimated	8,855		85,028		196,130	
2017 projected	8,745		84,401		202,984	
% Pop. Change (2007-2012)	-1.6%		-0.3%		6.5%	
% Pop. Change (2012-2017)	-1.2%		-0.7%		3.5%	
2012 Total Population by Age	8,855	%base	85,028	%base	196,130	%bas
0 to 4 years	459	5.2%	5,104	6.0%	11,701	6.0%
5 to 19 years	1,423	16.1%	15,063	17.7%	34,748	17.7%
20 to 24 years	617	7.0%	6,192	7.3%	14,307	7.3%
25 to 34 years	1,338	15.1%		15.0%	28,502	14.5%
35 to 44 years	1,284	14.5%	11,416	13.4%	25,611	13.1%
45 to 54 years	1,387	15.7%	12,070	14.2%	28,197	14.4%
55 to 64 years	1,116	12.6%	9,715	11.4%	23,414	11.9%
65 to 74 years	580	6.5%	5,944	7.0%	14,021	7.1%
75 years & over	651	7%	6,742	8%	15,628	8%
Median Age	39.5		37.9		38.3	
2012 Total Census Families	2,424	%base	22,129	%base	48,889	%bas
Average Persons Per Family	2.9		2.9		3.0	
Total Couples	1,972	81.3%	16,257	73.5%	36,649	75.0%
Without children at home	992	40.9%	7,608	34.4%	16,133	33.0%
With children at home	980	40.4%	8,649	39.1%	20,515	42.0%
Lone-parent families	453	18.7%	5,872	26.5%	12,240	25.0%
Children Per Census Family	1.0		1.2		1.2	
2012 Educational Attainment (15 years+)	7,379	%base	69,025	%base	153,544	%bas
Less than a bachelor degree	6,127	83.0%	60,846	88.2%	130,989	85.3%
Bachelor degree & higher	1,252	17.0%	8,179	11.8%	22,556	14.7%
2012 Households	3,962	%base	37,835	%base	81,616	%base
Persons per household	2.20		2.22		2.30	
Average household income	\$ 68,401		\$ 59,825		\$ 63,477	
2012 Occupied Dwellings	3,962	%base		%base		%base
Owned dwellings	3,184	80.4%	23,572	62.3%	49,553	60.7%
Rented dwellings	778	19.6%	14,263	37.7%	32,063	39.3%
Dominant building type	Houses		Houses		Houses	
Dominant period of construction	1946-1960		1946-1960		1946-1960	

 $Independently \ Owned \ and \ Operated \ / A \ Member \ of \ the \ Cushman \ \& \ Wakefield \ Alliance$ 

Cushman & Wakefield Copyright 2016. No warranty or representation, express or implied, is made to the accuracy or completeness of the information contained herein, and same is submitted subject to errors, omissions, change of price, rental or other conditions, withdrawal without notice, and to any special listing conditions imposed by the property owner(s). As applicable, we make no representation as to the condition of the property (or properties) in question.